

LED Linear Strip Light















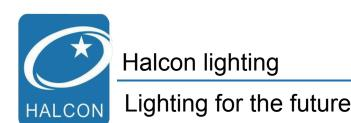













Features & Benefits

- 1. 115lm/w for options.
- 2. Die formed of 0.5mm cold-rolled steel body.
- 3. 0-10v dimming, universal voltage: 100-277v.
- 4. Available with suspending installation and surfacenounted installation.
- 5. Wide application for: school, hospital, super marketoffice and warehouse.
- 6. 2ft and 4ft dimensions for variety choices.
- 7. 5-year warranty.

Product Dimension



Model	L×W×H				
HG-L239/DM-XE	602x 105 x96(mm) 23.7"x4.13"x3.78"				
HG-L239/DM-X HG-L239/DM-XX HG-L239/DM-XXX	1175x105x96(mm) 46.26"x4.13"x3.78"				

Specification

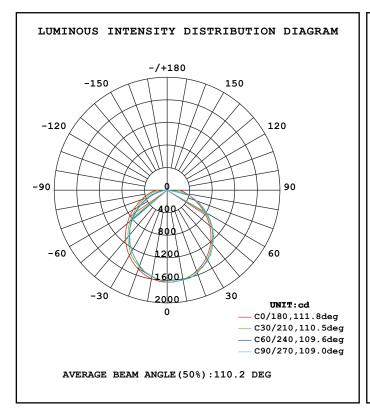
Mode I	Power	Input Voltage	Luminous Flux	Luminous Efficacy	ССТ	Viewing Angle	Ra	PF	Warranty
HG-L239/DM-XE	18W	- AC100-277V	20701m			120 °	>80	>0. 9	5Years
HG-L239/DM-X	25W		28751m	115 m/W	3000K 3500K				
HG-L239/DM-XX	36W		4140 lm	1131m/ W	4000K 5000K				
HG-L239/DM-XXX	45W		51751m						

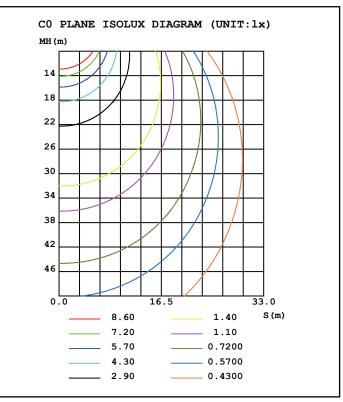
The following multiple functions can be achieved according to customers' requests:

- 1. CCT options: 3000K,3500K, 4000K, 5000K.
- 2. Available with external or built-in microwave motion sensor.
- 3. Emergency: the power is 8W, it can still work in 1.5hrs while emergency situation.




Testing Report





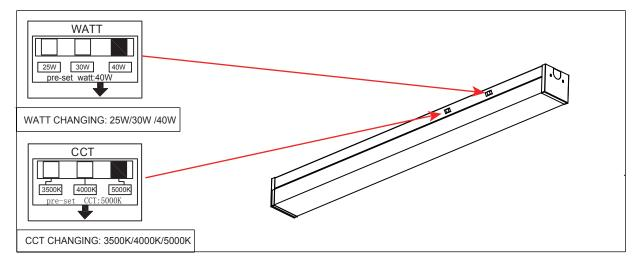
Applications





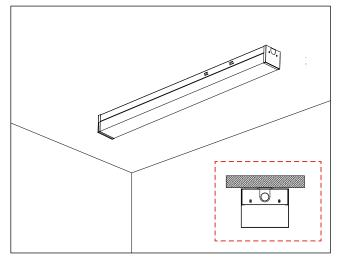
Lighting for the future

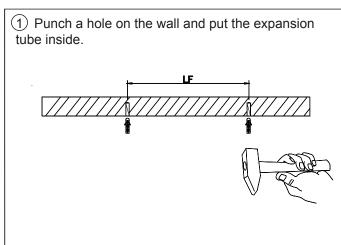
CCT CHANGING

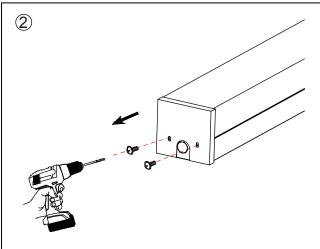


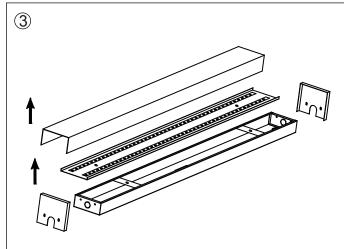
Installation manual

A. Surface-mounted installation



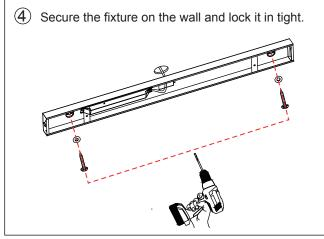


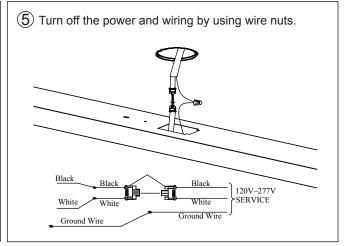


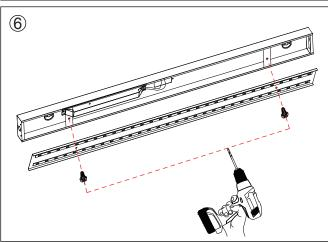


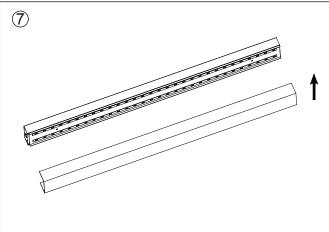


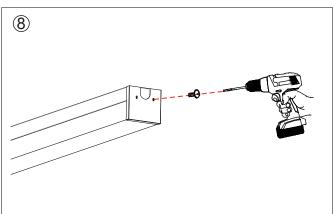
Lighting for the future

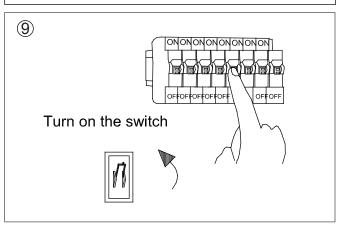














Lighting for the future

Important

Read this instruction carefully before installation. Keep it for further reference.

Make electrical and grounded connections in accordance with the national electrical code and any applicable code. Always turn off the power supply before installation.

This product must be installed in accordance with the applicable installation code by a qualified electrician who is familiar with the construction and operation of the product and the hazards involved.

WARNING:

Arisk of fire or electric shock. Fixture installation requires knowledge of luminaires electrical systems. If not qualified, DO NOT attempt installation. Contact a qualified electrician.

Risk of fire or electric shock. Suitable for wet locations. Always turn off the power supply before installation.

A Risk of fire or electric shock. Suitable for non-insulated surface and frame. DO NOT cover fixture with insulation liner

DO NOT install fixture on unstable, loose or easily breakable surface.

DO NOT exert force on the surface of the fixture.

Packing /weight

Model	Outer box (L*W*H)	Qty/Ctn (pcs)	N.W/pcs (lbs/Kg)	G.W/Ctn (lbs/Kg)
HG-L239/DM-XE	24.8"x13.19"x9.84" 630*335*250 mm	6	3.3/1.5	19.8/9
HG-L239/DM-X HG-L239/DM-XX HG-L239/DM-XXX	47.64"x13.19"x9.84" 1210*335*250 mm	6	3.96/1.8	25.41/11.55

Note

- 1. The installation and maintenance must be completed by electricians or professionals.
- 2. Please cut off the power before installation and maintenance.
- 3. The thermally insulating material is not allowed to cover the fixture.
- 4. Please keep away from the corrosive substance, and keep the fixture dry and clean.
- 5. Working temperature: -4°F~113°F, storage temperature: -22°F~140°F.